# 0.5GPF Low Consumption Washout Urinal

#### **FEATURES**

- 0.5GPF
- Compact urinal with concealed integral trap
- Washout flush action with 3/4" top or back spud inlet

# **MODELS**

- UT104E
  Urinal with 3/4" top spud inlet
- UT104EV Urinal with 3/4" back spud inlet

#### **ADDITIONAL ITEMS**

 THU3017 Stainless Steel Urinal Drain Cover


FLUSH VALVES			
EcoPower <sup>®</sup>		Manual	
TEU1LA12#CP	0.125GPF	TMU1LN12#CP	0.5GPF
TEU2LA11#SS	0.125GPF		
TEU3LA11#SS	0.125GPF		

#### **COLORS/FINISHES**

Standard #01 Cotton

# PRODUCT SPECIFICATION

The wall-mounted, ADA compliant, low consumption washout urinal shall be 0.5GPF/1.9LPF when paired with a 0.5GPF flushometer valve and 1.0GPF/3.8LPF when paired with 1.0GPF/3.8LPF flushometer valve. Urinal specified shall be model UT104E\_\_\_\_\_.



#### CODES/STANDARDS

- Meets and exceeds ASME A112.19.2/CSA B45.1,
- Certifications: IAPMO(cUPC), State of Massachusetts, City of Los Angeles
- Code compliance: UPC, IPC, NSPC, NPC Canada, and others
- Legislative compliance: California AB715, California Green Building Code
- ADA compliant







# 0.5GPF Low Consumption Washout Urinal

# **SPECIFICATIONS**

Water Use
 Flush System
 Warranty
 O.5GPF/1.9LPF
 Washout flush action
 One Year Limited Warranty

Material Vitreous chinaMin. Water Pressure 15 psi (flowing)

Height (Urinal Only) 21-3/4"
 Width 13"
 Rim 14"

Shipping Weight UT104E(V) - 34.5lbs

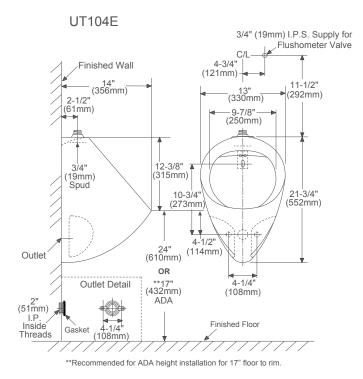
Shipping Dimensions UT104E(V)

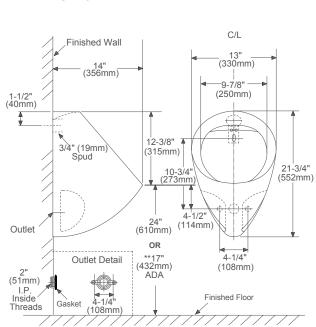
24" L x 13-3/4" W x 15-1/8" H

### **INSTALLATION NOTES**

UT104EV

Adjust angle stop accordingly to prevent overflow. Confirm with local codes and standards for floor drain requirement.





\*\*Recommended for ADA height installation for 17" floor to rim.