

# Specifications

## DESCRIPTION

- · Metal construction with various finishes identified by suffix
- Immersion<sup>™</sup> Rainshower Technology channels water through a spoke design concentrating and magnifying the natural force of your water to dramatically enhance your shower experience.

#### **OPERATION**

• Single function

#### FLOW

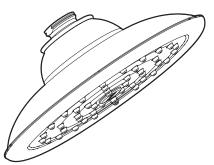
- Showerhead limited to 2.5 gpm (9.5 L/min) at 80 psi
- EP suffix models are limited to 2.0 gpm (7.6 L/min) max for products manufactured prior to June 30, 2018. EP suffix models manufactured after June 30, 2018 are limited to 1.75 gpm (6.7 L/min) max.

#### **STANDARDS**

- Third party certified to meet ASME A112.18.1/ CSA B125.1 and all applicable requirements referenced therein
- EP suffix models are IAPMO Green listed and third party certified to WaterSense<sup>®</sup>

#### WARRANTY

- Lifetime limited warranty against leaks, drips and finish defects to the original homeowner
- 10 year limited warranty when used in a multifamily installation
- 5 year limited warranty when used in a commercial installation Visit www.moen.com/support for complete details and limitations

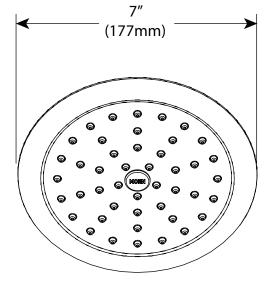


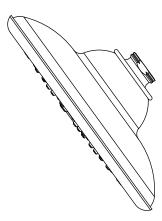
Single Function Rainfall Showerhead with Immersion™ Rainshower Technology

### Models: S6310 series









# **CRITICAL DIMENSIONS**

(DO NOT SCALE)