

Buy it for looks. Buy it for life.®

# **DESCRIPTION**

- Metal spray face and shell with various finishes identified by suffix
- Brass swivel ball assembly

# **OPERATION**

- Self pressurizing design provides strong performance regardless of line pressure
- Single spray function

# **FLOW**

- Showerhead designed to deliver 2.5 gpm (9.5 L/min) at 80 psi
- EP suffix models are limited to 2.0 gpm (7.6 L/min) max for products manufactured prior to June 30, 2018. EP suffix models manufactured after June 30, 2018 are limited to 1.75 gpm (6.7 L/min) max.

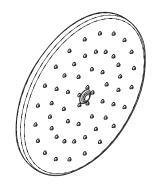
#### **STANDARDS**

- Third party certified to meet ASME A112.18.1/ CSA B125.1 and all applicable requirements referenced therein
- EP suffix models are IAPMO Green listed and third party certified to WaterSense®

# **WARRANTY**

- Lifetime limited warranty against leaks, drips and finish defects to the original homeowner
- 10 year limited warranty when used in a multifamily installation
- 5 year limited warranty when used in a commercial installation Visit www.moen.com/support for complete details and limitations


# **Specifications**

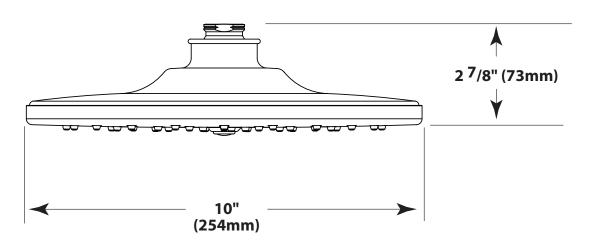


Waterhill™ 10" Rainfall Showerhead

Models: S112 series







**CRITICAL DIMENSIONS** 

(DO NOT SCALE)

FOR MORE INFORMATION CALL: 1-800-BUY-MOEN

www.moen.com